

Chalet Coop Set Item#: CHALETSET

Dimensions: 48"L x 10' 5"W x 6' 5"H (Length including Wood Coop)





Chalet Pen

Box 1 of 2 for Chalet Complete Set

Item#: CHALETPEN



Chalet Wood Coop

Box 2 of 2 for Chalet Complete Set

Item#: CHALETWCOOP







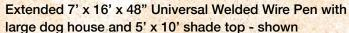
- Chalet Set is a welded wire Walk In Pen with an XL Wood Coop
- Can Use Wire Pen as Stand Alone
- Wood Coop has 2 Roosting Bars
- 4 XL Nesting Boxes
- 2 Huge Storage Cabinets under Nesting Area for Feed & Supplies
- Newly redesigned, reversable panel allows our poultry feeder & waterer to be mounted on the outside, saving space inside the coop

UNIVERSAL WELDED WIRE PEN

Protect your Animal Friends from Predators! Item# METALCOOP



Dimensions: 7' x 8' x 48"





- Powder coated 2" x 2" welded wire for durability & protection
- Use as a stand-alone pen or as a free-range cage you can easily move around your property



Universal Welded Wire Pen with shade top - shown



Shown with optional canvas cover.

- Comes with a knock out panel, so, you can easily add our wooden nesting hutch or large dog house
- Complete home for up to 12 chickens, small dogs, turtles, adult rabbits, cats, baby goats, ducks, turkeys, etc.



- Bottom 12" smaller 1"x 2" wire for added protection

UNIVERSAL WALK-IN PEN



Item# METALCOOPDLX

Dimensions: 7.5' x 6.5' x 6.25'



Shown with optional extension kit & shade top.

Dimensions: 15' x 6.5' x 6.25'

- Powder coated welded wire pen complete with welded wire top
- Double latch front door system for added protection
- Knock-out rear panel allows for addition of our dog house or chicken hutch
- Complete home for up to 12 chickens, dogs, turtles, rabbits, cats or baby goats, etc...
- Extension kit, canvas top & 10'x10' shade top available
- Quick and easy assembly

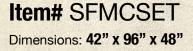


- Bottom 12" smaller 1"x 2" wire for added protection

SPRING FLING MOBILE COOP











NEW LARGER WHEELS!

NEW COLOR!

- Larger wheels
- · Quick easy assembly
- Built-in wheels for ease of mobility
- Complete pen with built-in XL 3-hole nest box
- Easy rear access for egg retreival
- Holds up to 9 chickens
- Shade top available



POULTRY FEEDER & WATERER

High-End Poultry Waterer

High-End Poultry Feed Saver



- The best & most efficient feeder
- A-Frame rain shield protects from weather
- Holds 10 lbs. of feed
- Mounts to any style coop
- Rodent-proof



- Made of algae-resistant PVC
- Holds 2 gallons of fresh water
- Mounts to any style coop
- German made float
- Rodent-proof



15 LB Galvanized Chicken Feeder Item# REGGR15GLVF

- Hanging poultry feeder
- 3 Adjustable settings for feed control
- Easy to assemble

WOOD NESTING HUTCH & DOG HOUSE

Wood Nesting Hutch Item# WOODHUTCH











The unique 4-door back entry allows you to retrieve your eggs every morning without ever having to go inside the cage. Comes complete with 4 laying stations, shelter area and easy lift lid for ease of cleaning. Add the Wood Hutch to the Universal Welded Wire Pen via Pop-Out back panel for a complete home for up to 12 chickens.

Dog House Item# DGHSLG











The Large Dog House is made from naturally pest and rot resistant solid fir and comes equipped with an easy lift roof for ease of cleaning. Constructed with high-quality and durability to house dogs up to 50 lbs. The Large Dog House will attach with ease to the Universal Welded Wire Pen via the Pop-Out panel. The Large Dog House can be used as a stand-alone unit or together with the Universal Welded Wire Pen.

XL Dog House Dimensions: 46" L x 38" W x 33.75" H

Item#



- Made with Naturally Rot and Pest Resistant Solid Fir
- Easy Lift Roof for Ease of Cleaning & Access to your Pet
- Removable Bottom Floor for Additional Easy Cleaning



WOOD CHICKEN COOPS

Fontana Wood Coop

Item# FNTNACOOP

Dimensions:

112"L x 37.5"W x 60"H

(Width not including nesting box)





- Features a 6½ Large Run
- Easy Pull-Out Cleaning Tray
- 3 Extra Large Nesting Boxes
- 3 Inside Roost Bars
- Made of Solid Fir, which is naturally rot & pest resistant

Laredo Chicken Coop

Item# LRDOCOOP

- Ideal Starter Coop with Large Run
- Made of Naturally Pest and Rot Resistant Solid Fir



Dimensions: 93"L x 39.75"W x 48.75"H



- Unique Plastic Roof Design
- Easy Pull-Out Cleaning Tray
- Dual Nest Box & Dual Roosting Perch

Cheyenne Wood Coop



Item# CHYNECOOP

Dimensions: 77"L x 35.5"W x 53"H

(Length not including nesting box)

- Unique Stylish Double Roof Design
- Easy Pull-Out Tray for Cleaning
- 3 Large Nesting Boxes
- 2 Inside Roost Bars
- Made of Solid Fir, which is naturally rot & pest resistant



RAISED WOODEN COOP



Item# WOODCOOP
Dimensions: 75" x 30.5" x 57"

- Made of naturally pest and rot resistant Solid Fir
- Large dual nesting box with easy access for egg collection
- Two access doors for cleaning
- Two roosting perches built inside hutch area
- Easy pull-out cleaning tray
- Great for housing chickens, rabbits and cats
- Can use with our poultry feeder & waterer
- Newly redesigned panel allows our poultry feeder & waterer to be mounted on the outside, saving space inside the coop



Pueblo Grande Walk-In Coop



Item# PBLOGRNDCOOP Dimensions: 72" x 48" x 66"

Nest Box Dimensions: 24" x 13" x 15"



- Extra large walk-in coop
- Access doors on 3 sides with 2 nesting boxes
- 3 Roost bars: 2 inside roost and 1 in the yard
- Small rear entry door
- Extra large clean out pan
- Dual air flow vents
- Can mount our Feeder & Waterer outside (optional feeder & waterer shown)





Rear entry door

Omaha Chicken Coop



Item#: OMHACOOP

Dimensions: **63" x 48" x 60"**

- Made of Solid Fir wood which is naturally pest & rot resistant
- 4-Large nesting boxes with easy access for egg collection
- Doors on every side for checking on the flock & easy cleaning
- Four roosting bars inside the coop with clean out tray
- Mate up to our Universal Walk-In Pen or Wire Pen to increase the pen size
- Newly redesigned, reversable panel allows our poultry feeder & waterer to be mounted on the outside, saving space inside the coop



Two-tone coop version Item#: OMHACOOP2T



Black & White version Item#: OMHACOOPBLKWHT

Amish Style Coop 4' x 6' x 6'



Item#: AMISHCOOP

Dimensions:

64"L x 72"W x 72"H

(including nesting box & roof)



- Heavy Duty Construction Made of Solid Fir
- PVC Floors for Easy Cleaning
- Can be used with our Walk-In Pen or Welded Wire Pen
- 4 Large Nesting Boxes with Easy Access Door
- Two 6' Long Perches inside Coop







NESTING BOXES

Available in 3 sizes:

Studio (1 hole)

12" x 12" x 12" Item# STUDIO

Duplex (2 hole)

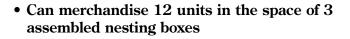
24" x 12" x 12"

Item# DUPLEX

Triplex (3 hole)

36" x 12" x 12"

Item# TRIPLEX



- Pre-drilled and counter sunk holes for easy assembly
- Comes unassembled for ease of merchandising on the shelf





INCUBATOR

30 Egg Incubator (Red)

Item# REGGR30EIR







- Forced Air Auto Turning Fully Visible
- Temperature & Humidity Control



2 Story Bunny Cottage

Item# BCTGE

Dimensions: 45.5" x 24.75" x 38.5"



- Double front door
- Easy walk up ramp
- Easy clean pull out tray
- Hinged roof for easy access
- Ground level yard

Bunny Shack

Dimensions: 35.5" x 21.25" x 30.75"



- Great for Indoor & Covered Outdoor Use
- Deep Galvanized Steel bottom clean out tray
- Access from Top and Left Side
- Ramp to top of house access



Bunny Bungalow Item# BBNGLW



- Dual entry doors
- Full size pull-out cleaning tray
- Hinged fully accessable roof
- Great for indoor and outdoor use

Bunny Bungalow Deluxe

Item# BBNGLWDLX

- Dual entry doors
- Full size pull-out cleaning tray
- Hinged fully accessable roof
- Great for indoor and outdoor use
- Raised wire bottom



DURANGO KENNELS

5' x 10' Galvanized Item# DG510GVK 5' x 10' Powder Coat Item# DG510PVK

Extra Heavy 6ga 2 x 4 Wire Mesh

Dog Kennel:

- The Durango Kennel is 5'W x 10'L x 6'H
- Available in Powder Coat or Hot Dipped Galvanized Finish
- Modular in design, so, you can add panels or gates to meet your needs

Available Accessories:

- 5' x 10' A-Frame Top with Cover
- 10' x 10' A-Frame Top with Cover
- 5' x 10' Shade Top
- 10' x 10' Shade Top
- 5' x 10' Welded Wire Top
- 10' x 10' Welded Wire Top (2 5' x 10' Wire Tops)
- Large Dog House

5' x 10' Galvanized Kennel shown with optional Shade Top



10' x 10' Galvanized Kennel



TUCSON KENNEL



Tucson 4' x 8' x 6' Welded Wire Kennel Item# TSCN2PO

The Tucson Kennel comes complete with an A-frame top. Standing 6' tall at the peak the A-frame is made from ½" steel tubing and comes with a custom fitting polyethylene tarpaulin for added protection from the weather. Built with the security of your pets in mind the Tucson also comes standard with an 8pc Anchoring system and 1" mid panel steel supports.

- 8pc Anchoring system for added stability
- 1" Mid panel supports
- Bungie ties for snug fit

DURANGO KENNEL ACCESSORIES

Shade Top

5' x 10' Item# DG510ST 10' x 10' Item# DG1010ST

- Durable, Double-Stitched mesh
- Grommeted every 12 inches
- Use for shade on top or side
- Comes with heavy-duty zip ties





Welded Wire Top

5' x 10' Galvanized Item# DG510GVWT

5' x 10' Powder Coat Item# DG1010PCWT

- Available in Powder Coat or Hot Dipped Galvanized
- Durable Welded Wire
- Provides complete protection from predators
- Prevents climbers from escaping
- Works great for poultry, fowl and large birds as an aviary or chicken pen



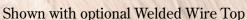
A-Frame Top 5' x 10' Item# DG510AFT

10' x 10' Item# DG1010AFT

- Durable, Double-Stitched mesh
- Grommeted every 12 inches
- Provides a great source of shade
- Comes with heavy-duty zip ties

Chicken Coop:

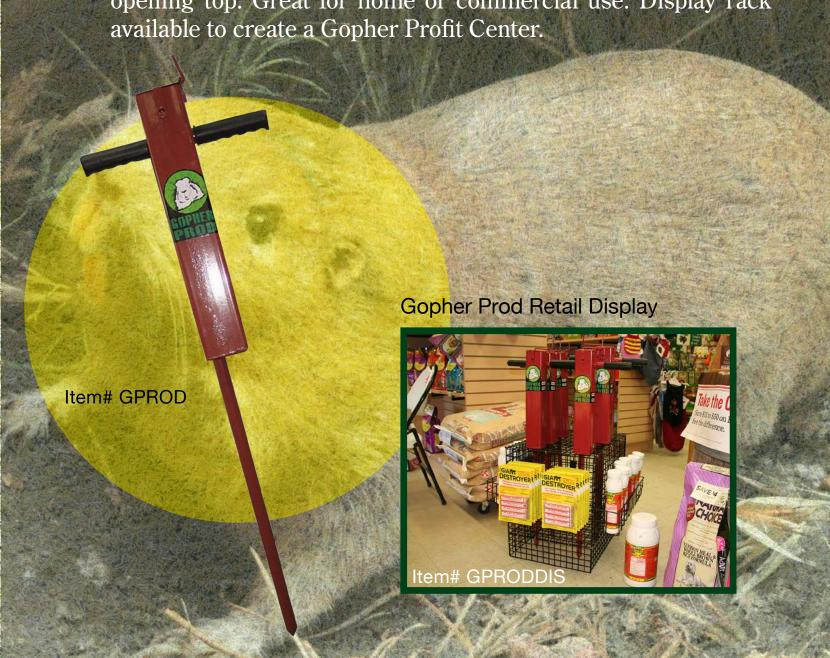
- With the 5' x 10' Wire Top, the Durango makes a great aviary/chicken coop
- Wire Top comes as a 5' x 10' kit, so, you can make a 5' x 10' or a 10' x 10' aviary/chicken coop
- Available in Powder Coat or Hot Dipped Galvanized Finish
- Modular in design, so, you can add panels or gates to meet your needs





GOPHER PROD

Gopher Prod: The Rugged Ranch Gopher Prod is industrial strength with a solid, machined tip for added longevity and better penetration. Holds up to 4 lbs. of poison with an easy fill, large opening top. Great for home or commercial use. Display rack available to create a Gopher Profit Center.






Tired of using dangerous poisons to kill squirrels? Do you feel that catching one squirrel at a time is futile?

The Squirrelinator is a unique multi-catch squirrel trap that can catch dozens of squirrels in only a matter of hours! No more spreading costly baits that can potentially harm other non-targeted animals or the environment.





Trap Only Item# SQRTO



Trap w/Basin Item# SQR



THE RATINATOR MULTI CATCH HUMANE RATTRAP!



Item# RATTR

- No more spreading costly baits that can potentially harm other animals or the environment
- No more sticky glue boards
- No more dangerous snap traps

The Ratinator is a unique, one-of-kind, multi-catch rat trap that can catch swarms of rats in only a matter of hours!





The Chipmunkinator is a unique, one-of-a-kind, multi-catch chipmunk trap that can catch dozens of chipmunks in only a matter of hours!



No more spreading costly baits that can potentially harm other animals or the environment.



Item# CHIPTO









2-PACK ANIMAL TRAP



FEEDERS

PASTURE FEEDER LARGE



- Ideal for Horses, Cattle, Llamas, Alpacas and other large livestock
- Wide Base for stability
- 1 5/8" 15 Gauge Galvanized Tubing
- Pre-Galvanized Catch Basin
- Hot Galvanized Hay Rack
- Easy 8 Bolt assembly
- Ships in a Box with UPC

Item# GV5PF





Without Lid - Item# GVHF

- Ideal for all livestock
- Made from Galvanized Steel and has all rounded edges
- Comes with 2 U-Bolts for easy attachment to pipe corral
- Can easily attach to stall wall with Lag Bolts



With Lid - Item# GVHFL

PASTURE FEEDER SMALL



SHEEP & GOAT BASKET FEEDER



SHEEP & GOAT 3 IN 1 HANGING FEEDER



- Perfect for Goats, Sheep & Miniature Horses
- 1 5%" 15 Gauge Galvanized Tubing
- Pre-Galvanized Catch Basin
- Hot Galvanized Hay Rack
- Easy 4 Bolt assembly
- Ships in a Box with UPC

Item# GV3PF

DESCRIPTION: Our Sheep & Goat Basket Feeder is made from 6 gauge 4"x 4" hot dipped galvanized steel. This feeder is built to last a lifetime and will never rust! Easily mounts to any wall or fence using the redrelled holes along the side frames. The most economical way to keep your hay high and dry!

Item Number: SGGBF Dimensions: 20" x 12.25" x 28"

DESCRIPTION: Our Sheep & Goat 3 in 1 Hanging Feeder is made from heavy duty powder coated steel. Our feeder makes feeding alfalfa, grain and salt simple by allowing it all to be done in one place. The 3/1 feeder can be mounted by bolt or clips using the two large steel rings welded at the top of the feeder. This innovative new feeder saves feed and grain by keeping them fresh and off the ground.

Item Number: SG31HF Dimensions: 21" x 12" x 21"

GREEN HOUSE















WASH RACK MATS & ACCESSORIES

Interlocking Wash Rack Mats Item# RB33WRM



3' x 3' x ½"

Gate Chain Item# GV3GC



Ideal for securing corral gates or hanging buckets 24" long with 2 ½" snap.

Low Profile 15/8" Corral Clamp Item# GV158BC



No long bolt sticking out to snag on.

50# Wire Salt Block Holder Item# SBHW50



Fits all 50# salt blocks including natural rock type.

U-Bolt Item# UBOLT



Perfect for hanging feeders to corral pipe 2 5%" x 31/4".

4# Universal Salt Block Holder Item# SBH4U



Fits every size 4# salt brick and all 4# & 5# natural salt rocks, guaranteed!

EASY DUMP MULTI-PURPOSE CART





- Highest load capacity
- 7CF 440 lbs & 11CF 660 lbs
- Only cart with a 10 bolt support frame
- 7CF cart can hold a flat of flowers with room to spare for a bag of soil
- 11CF cart is the only cart which can hold 2 bales of hay

ALL-TERRAIN JUMBO CARTS

The 11.5 Cu. Ft. Deep All Terrain Cart allows you to get maximum load capacity and still fit through narrow gates and barn doors. The Heavy Duty, virtually unbreakable plastic withstands extreme cold and hot weather and comes equipped with two Flat-Free Tires. Available in Navy Blue and Hunter Green.

11.5 CF Blue item# ATBLU
11.5 CF Green Item# ATGRN





